

TPA Update



illsborough County Aviation Authority Tampa International, Peter O. Knight, Plant City and Tampa Executive Airports

CEO Joe Lopano

Retirement coming in 2025





Congratulations

The Hillsborough County Aviation Authority Board has selected

Michael Stephens

as Tampa International Airport's next CEO!





Thank you for supporting the TPA Ambassador Program

2024 Highlights

- 230 Active Volunteers participating in the program
- Over 26,000 Volunteer service hours
- 182,904 customer interactions

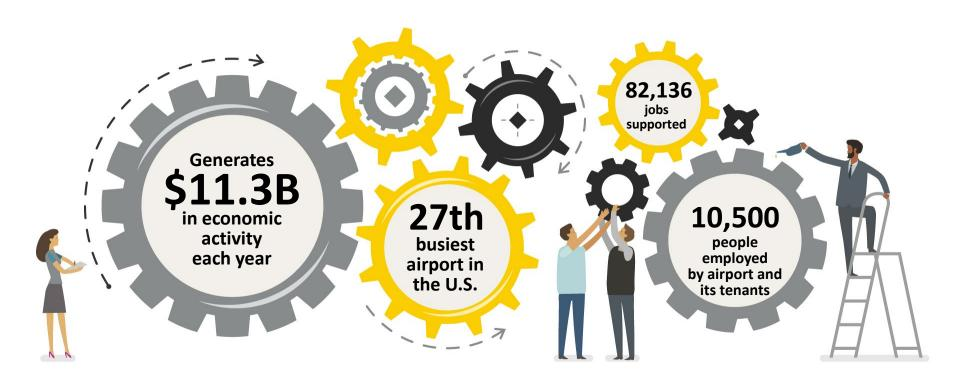
Visitor Information Stations

- Baggage Claim
- Rental Car Center
- Lost & Found reception
- International Arrivals
- ✓ Distributed over 2,500 VSPC Destination Magazines
- ✓ Successful Gulfport / St. Pete Beach Familiarization trip











^{*}Sources: FDOT Aviation Economic Impact Study 2022; FAA CY23 Enplanement Data

Top 3 Largest Airline Market Share by percentage







600 Estimated Daily Flight Operations International Nonstop **Destinations** Destinations

Top 10 Markets for Tampa

- 1. New York
- 2. Chicago
- 3. Atlanta
- 4. Boston
- 5. Detroit
- 6. Philadelphia
- 7. Dallas/Ft. Worth
- 8. Denver
- 9. Washington, D.C.
- 10. Baltimore

Calendar Year 2024



PASSENGER TRAFFIC

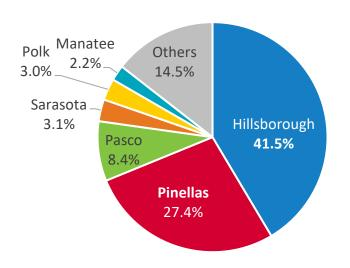
Tampa International Airport is projected to serve 25,912,550 passengers in FY25





Hillsborough & Pinellas Contribute 69% of Total TPA Traffic Over 43,000 daily passengers are going and coming from Hillsborough or Pinellas

TPA Airport Traffic Share by County





Source: ADI Airport Catchment Analytics – TPA Primary and Secondary Catchments, Domestic & International Traffic, Residents and Visitors



Spring Break Overview (March 1- April 6)



- 3.3M Passengers Expected
- Average Daily Passengers
 - 90,000



- Average TSA <u>Pre-Check</u> Wait Time: Less than 2 minutes
- Average TSA <u>Standard</u> Wait Time: **Less than 8 minutes**



TPA Nonstop Destinations



Currently Served

New Service
(past 12 months)

Source: Diio Mi Schedule March 3, 2025



2025 Air Service Strategic Plan Target Markets

DOMESTIC



✓ San Diego



✓ Portland (PDX)

EUROPE



London-Heathrow



Amsterdam

LATIN AMERICA



Bogotá



São Paulo



Mexico City

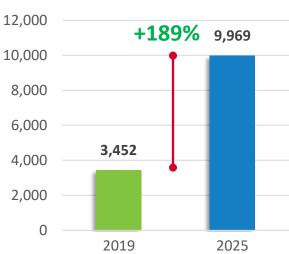


Lima



TPA – Latin America & Caribbean is Booming





TPA MHH Silver Southwest* MEX jetBlue 1 SDQ **AEROMEXICO.** CUN **GCM** Cayman Arways CopaAirlines **TPA International Service – BOG Summer 2025** avianca 🖠 New Service since 2019 **Existing Service**

Source: Diio Mi, July published schedules excluding Puerto Rico. Each direction.



Delta Extends Amsterdam Throughout 2025!

- Daily winter service began October 26th
- Flight schedule now extended to October 30th, 2025
- Schedule will operate 4x weekly
- Access to over 100 global destinations via KLM's hub at Amsterdam Schiphol Airport





Air Canada and WestJet Announce Vancouver Nonstops!

- TPA's first-ever nonstops to Vancouver (YVR)
- Air Canada flights begin June 4: 2x weekly year-round service from TPA to YVR
- WestJet begins seasonal service on June 14 (Saturdays until October 25)



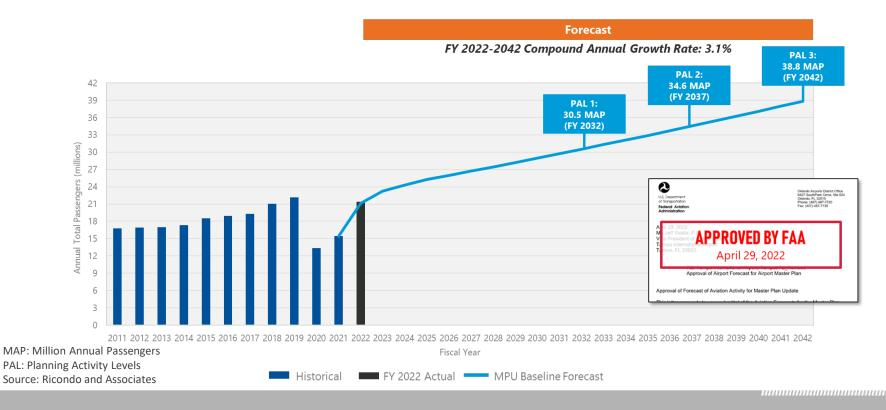






Growth & Modernization

Passenger Growth Forecast: Nearly 39 million by 2042





TPA's Master Plan History - \$2.3B Program

Phase 1: Decongestion

Phase 2: Enabling

Phase 3: Expansion

COMPLETE (2013-2018)







COMPLETE (2018-2025)







COMMENCING























Airside D



- 1st new Airside at TPA in nearly 20 years
- 2-Level Airside, plus a mezzanine
- Two airline lounges
- International Passenger Arrival Processing Facility
- New shopping and dining locations
- Preliminary Cost Estimate: \$1.5 Billion

Airside C: Approx. 320,000 sq. ft. Airside D: Approx. 615,000 sq. ft











WE'RE UP TO BUGGES SOMETHING

Scan to learn more about TPA's new AIRSIDE D







Other projects

- TSA Checkpoint Expansions (A & E) Spring
- Red Express Curbs Summer
- New Shuttles (A & C) Later this year













QUESTIONS

